REVOLUTIONIZING SUSTAINABILITY BY UTILIZING 3D ENERGY MODELING AND BIM







WHAT IS 3D ENERGY MODELING?

Energy models simulate the consumption process of energy based on BIM model.

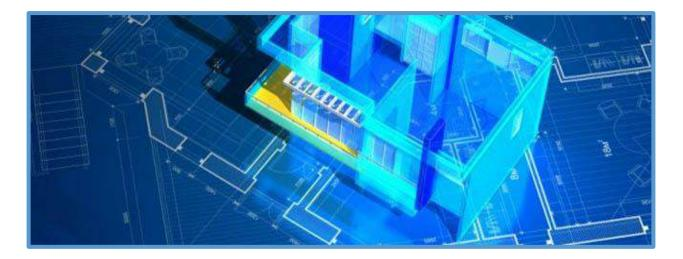
Energy modelling is a virtual, computerized simulation of a building or structure that focuses on:

- Energy consumption and
- Life cycle costs of various energy related items such as HVAC, lights, and hot water, etc.



AEC's INVENTION

AEC has successfully developed the programming linking the available softwares to run simultaneously to produce one combined 3D Energy Modeling Output.





TYPICAL PROGRAMS THAT RUN INDIVIDUALLY

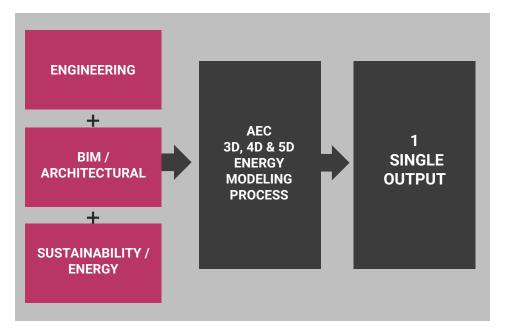
Selected samples of softwares & fields that run individually and provide limited analysis in their field

ENGINEERING	BIM / ARCHITECTURAL	SUSTAINABILITY / ENERGY	
ETABS	AUTODESK REVIT	ENERGY +	
AUTODESK PRODUCT DESIGN	AUTOCAD	SAPSUSTAINABILITY	
MATLAB	RHINO CEROS	RIHNO GRASSHOPPER	
SOLID EDGE / SOLID WORKS	SKETCHUP	LADYBUG TOOLS	
ZW3D	3D MAX	ACCUVIO	
ANSYS	DIFFERENT AUTODESK PRODUCTS	AQUARIUS	
CATIA	VECTOR WORKS	TRACE700	
ALIBRE	MICROSTATION	eQUEST	
STAAD PRO	BENTLY	OPENSTUDIO	
PRIMAVERA	ALL PLAN	DESIGNBUILDER	
MICROSOFT PRODUCTS	ARCHICAD	TRNSYS	
AND MANY MORE	AND MANY MORE	AND MANY MORE	

1 aec



AEC inventions & programming are combining all individual or selected softwares to run simultaneously to provide 1 combined single output



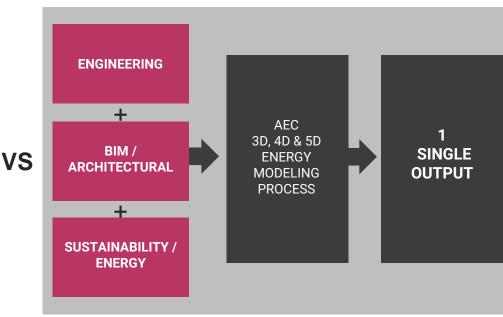


CONCLUSION

Selected samples of softwares & fields that run individually and provide limited analysis in their field

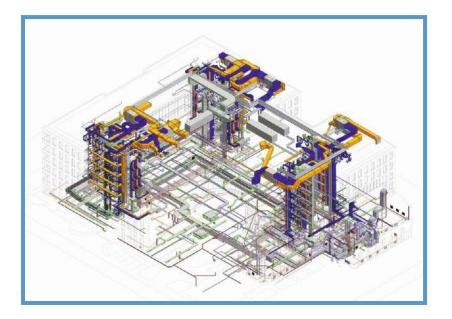
ENGINEERING	BIM / ARCHITECTURAL	SUSTAINABILITY / ENERGY
ETABS	AUTODESK REVIT	ENERGY +
AUTODESK PRODUCT DESIGN	AUTOCAD	SAPSUSTAINABILITY
MATLAB	RHINO CEROS	RIHNO GRASSHOPPER
SOLID EDGE / SOLID WORKS	SKETCHUP	LADYBUG TOOLS
ZW3D	3D MAX	ACCUVIO
ANSYS	DIFFERENT AUTODESK PRODUCTS	AQUARIUS
САТІА	VECTOR WORKS	TRACE700
ALIBRE	MICROSTATION	eQUEST
STAAD PRO	BENTLY	OPENSTUDIO
PRIMAVERA	ALL PLAN	DESIGNBUILDER
MICROSOFT PRODUCTS	ARCHICAD	TRNSYS
AND MANY MORE	AND MANY MORE	AND MANY MORE

AEC inventions & programming are combining all individual or selected softwares to run simultaneously to provide 1 combined single output





BENEFITS OF AEC PROCESS



3D Energy Modeling should provide the following:

- Predict the monthly energy consumption and bills.
- Predict the U-value and R-value.
- Energy efficiency of the materials used.
- Predict the annual energy cost.
- Annual CO2 emissions.
- Compare and contrast different efficiency options.
- Determine life cycle payback on various options.
- Analyze different technological ways to save energy.
- Determine the Energy needed to operate a building thus can predict entire cities.
- Predict points of loses and where the energy is being consumed.

- Provide an energy chart and ratings.
- Help create conclusions for how energy can be saved.
- Help us optimize the design and materials used in a building or a structure to save energy.

THE AEC PROCESS OF CREATING A 3D ENERGY MODEL



- 1. 2D Architectural and MEP design analysis and implementation.
- 2. After obtaining the architectural BIM Model or creating it. MEP elements are installed in the 3D Modeling software.
- 3. Convert to a 3D printable version to analyze and determine the energy zones and energy loses locations.
- 4. Analyzing the MEP services, building dimensions, materials, and all the available technologies and innovations using various softwares.
- 5. After obtaining the results, all the simulations are compiled for value engineering and an environmental analysis is conducted to determine the rating or the efficiency of the building or structure. Then the improvements are suggested in the final step and value engineering is provided for a better sustainable and energy efficient project.

1) 2D ARCHITECTURAL AND MEP DESIGN ANALYSIS AND IMPLEMENTATION.



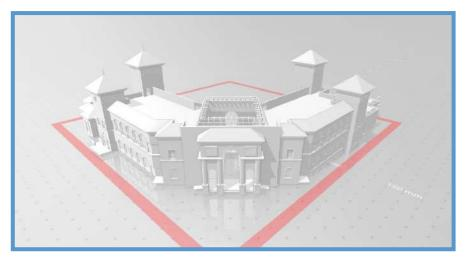


2) CREATING THE 3D ARCHITECTURAL BIM AND INSERTING THE MEP DESIGN INTO 3D MODEL.



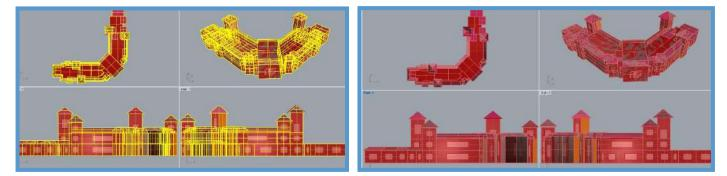


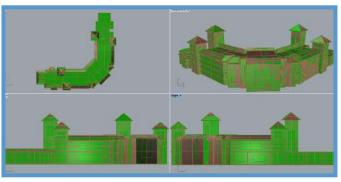
3) CONVERTING THE 3D BIM TO A 3D PRINTIG MODEL TO ANALYSE AND DETERMINE THE ENERGY ZONES AND IDENTIFY THE ENERGY LOSES LOCATIONS.






4) CREATING THE 3D MODELING AND SIMULATIONS THROUGH THE COMBINATION OF MANY SOFTWARES AND PROGRAMMING TOOLS THAT AEC HAS DEVELOPED.







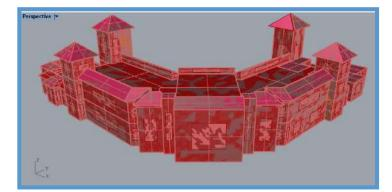
4) CREATING THE 3D MODELING AND SIMULATIONS THROUGH THE COMBINATION OF MANY SOFTWARES AND PROGRAMMING TOOLS THAT AEC HAS DEVELOPED.

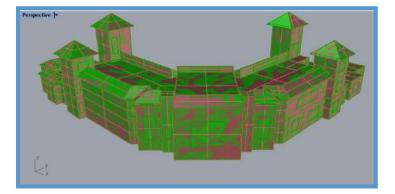


ENERGY CONSUMPTION RATINGS CHARTS

ENERGY CONSUMPTION ANALYSIS RATINGS

4) CREATING THE 3D MODELING AND SIMULATIONS THROUGH THE COMBINATION OF MANY SOFTWARES AND PROGRAMMING TOOLS THAT AEC HAS DEVELOPED.





ENERGY CONSUMPTIOAN **BEFORE AEC ANALYSIS** BASED ON A TYPICAL DESIGN ENERGY CONSUMPTION AFTER AEC ANALYSIS BASED ON THE OPTIMIZED DESIGN PARAMETERS

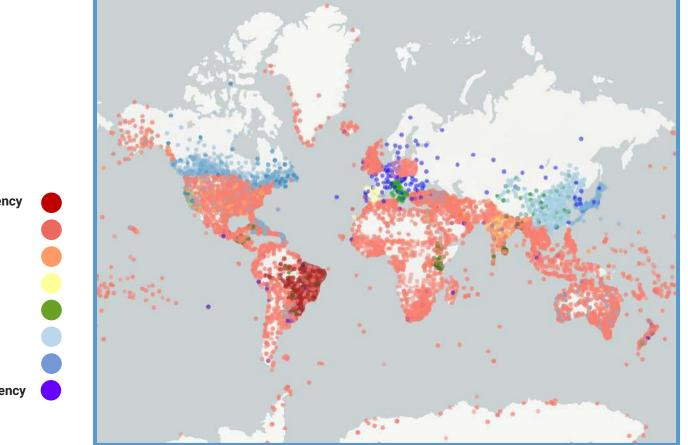


5. SELECTED RESULTS AND RECOMMENDATIONS EXAMPLES

LEISURE CLUB 3D ENERGY MODELING ANALYSIS RESULTS			
ITEM		RANGE	
ENERGY SAVINGS / BUILDING AND CONSTRUCTION MATERIALS		12%	
ENERGY CONSUMPTION SAVINGS / MEP EQUIPMENT		11%	
ENERGY SAVINGS / VALUE ENGINEERING		9%	
ENERGY SAVINGS TOTALS	23%	32%	
ENERGY SAVINGS UTILIZING NEW INNOVATIONS & SOLAR POWER			
ITEM		RANGE	
ENERGY SAVINGS / NEW INNOVATIONS & SOLAR INSTALLATIONS		19%	
ENERGY SAVINGS TOTALS INCLUDING NEW INNOVATIONS & SOLAR POWER		51%	



ENERGY CONSUMPTION EFFICIENCY WORLD WIDE



136C

Lowest Efficiency

Highest Efficiency

OUR HOPE



The Challenge is to move UAE & other parts of the world from the RED ZONE to the BLUE ZONE!

